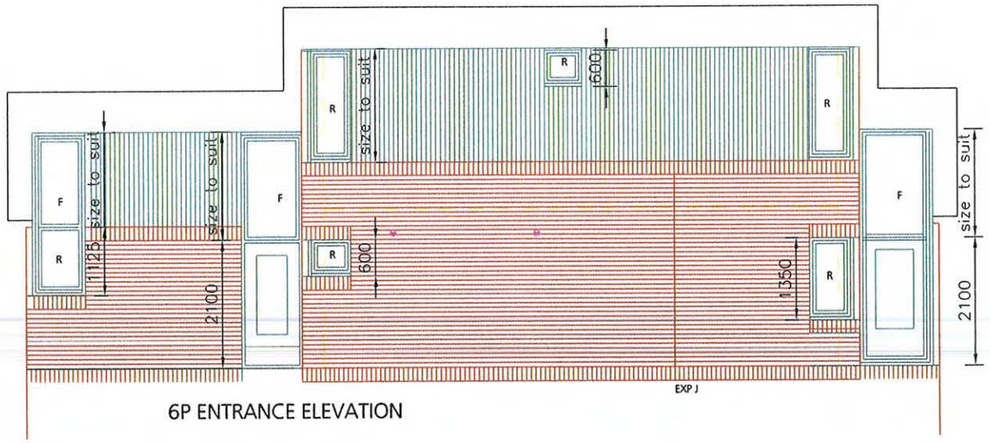

6P ENTRANCE ELEVATION

R R REVERSIBLE
F F FIXED GLAZING
EE EE EMERGENCY ESCAPE 0.33M2 MIN + 450mm MIN
EA EA EMERGENCY ACCESS 0.33M2 MIN + 450mm MIN
PD PD PATIO DOOR
SB SB SAND BLASTED REVERSIBLE
SBP SBP SAND BSTED DOUBLE GLAZED FIXED PANEL

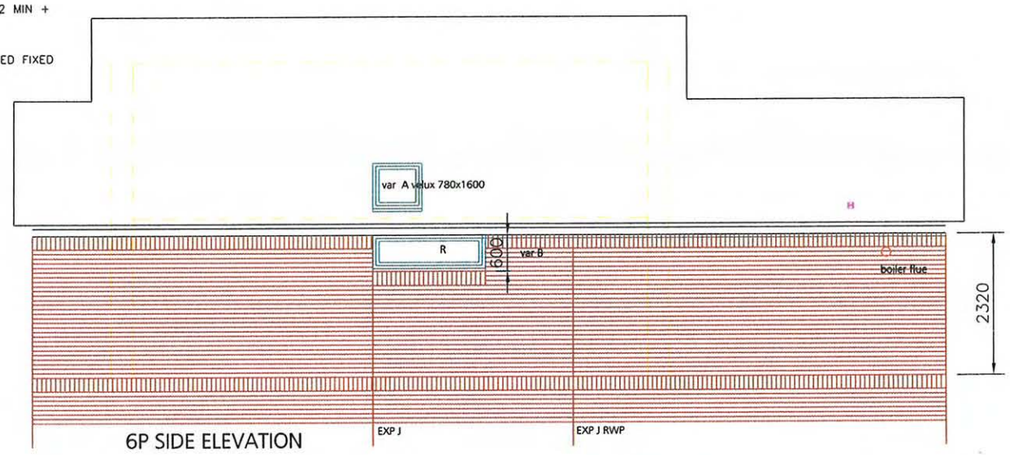

6P SIDE ELEVATION

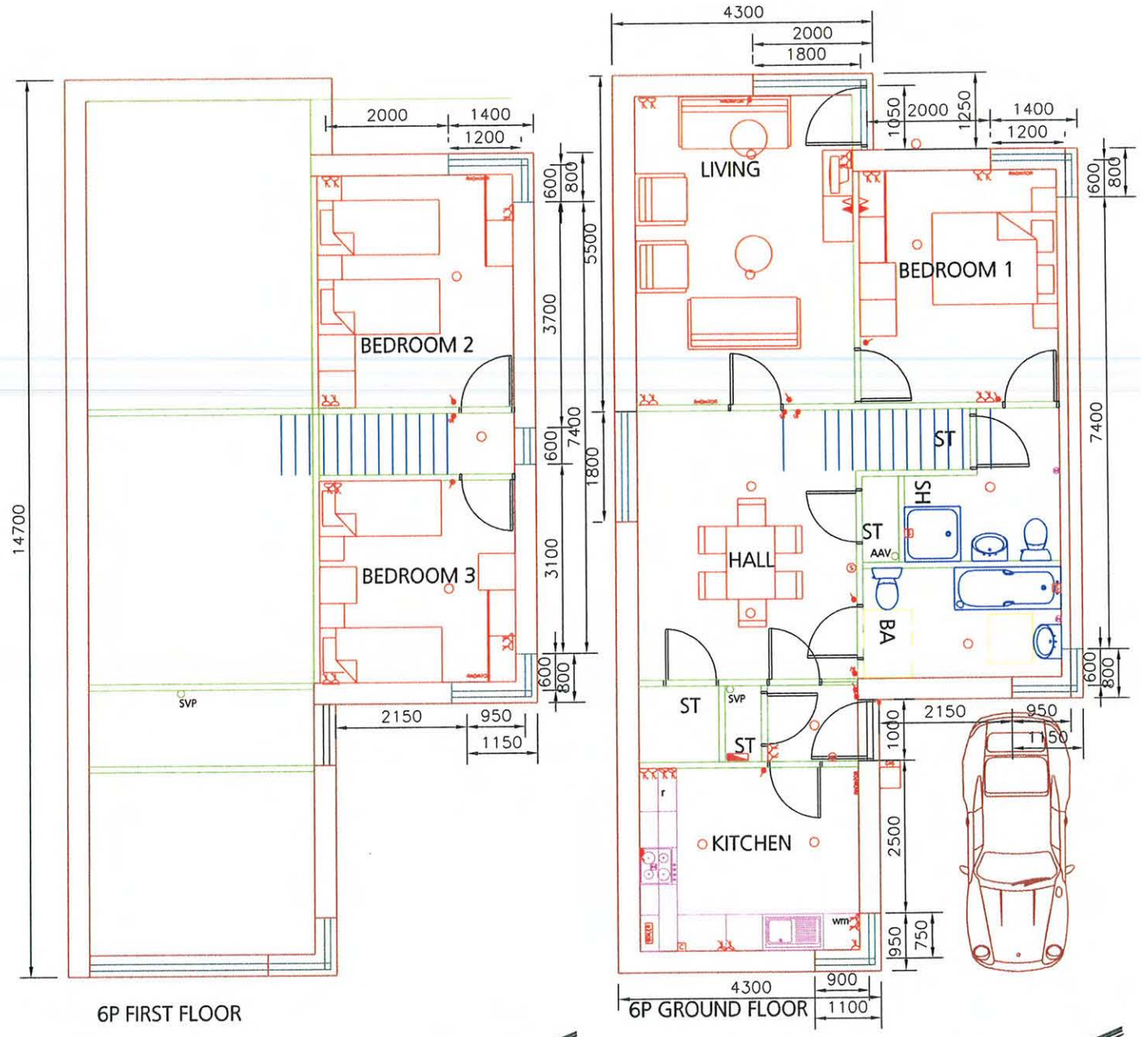

6P FIRST FLOOR

6P GROUND FLOOR

SYMBOL DESCRIPTION

- CONSUMER UNIT WITH ELCB + SP METER, CABLE HEAD ETC
- LIGHT SWITCH 1WAY DOOR HANDLE HEIGHT
- LIGHT SWITCH 2WAY DOOR HANDLE HEIGHT
- LIGHT SWITCH INTERMEDIATE DOOR HANDLE HEIGHT
- 1 GANG 13A SW. SOCKET (FLUSH)
- 2 GANG 13A SW. SOCKET (FLUSH)
- 2 GANG 13A SW. SOCKET (FLUSH) 150 ABOVE WORK TOP
- UNSWITCHED FUSED SPUR UNIT
- D.P. SWITCHED FUSED SPUR UNIT
- SMOKE DETECTOR
- PENDANT LIGHT FITTING BULB HOLDER AT 2.200 F.FFL
- WALL MOUNTED LIGHT FITTING AT 2.000 F.FFL
- 1.200 L SINGLE TUBE FLUORESCENT LIGHT
- BELL PUSH
- DOOR BELL
- TELEPHONE OUTLET
- TV + FM OUTLET
- SHAVER SOCKET + STRIP LIGHT
- COOKER EXTRACT 30L/SEC WITH ACESSIBLE ISOLATING SWITCH
- EXTRACT FAN 15L/SEC
- COOKER SPUR
- COOKER CONTROL
- INSTANTANEOUS ELECTRIC SHOWER
- BOILER + ELECT SUPPLY + CONTROLS
- RADIATOR TOP OF RAD 100mm MIN BELOW CILL BOARD
- SEMI SUBMERGED GAS METER BOX

ACESSIBLE ISOLATING SWITCH REQ FOR R'FRIDGE AND WM

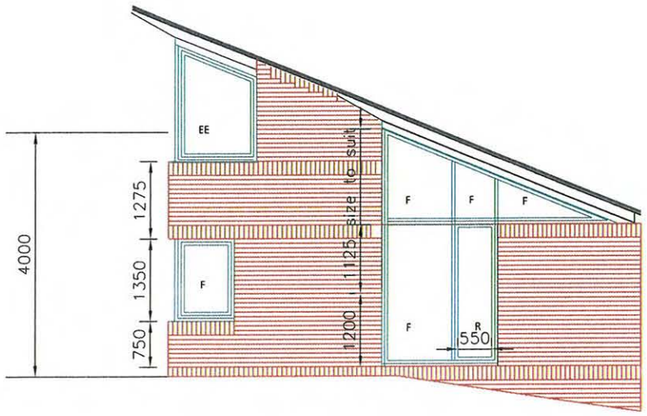

GARDEN ELEVATION

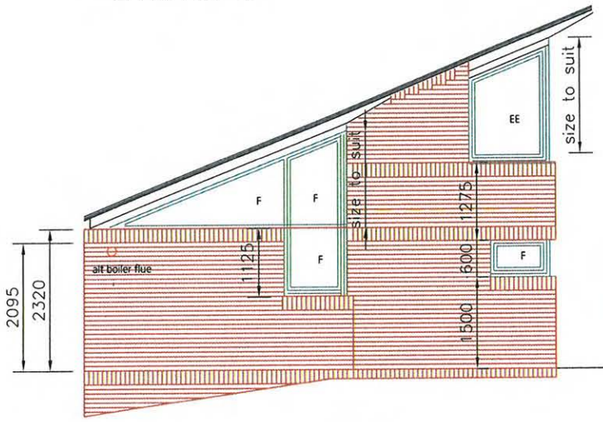

6P FRONT ELEVATION

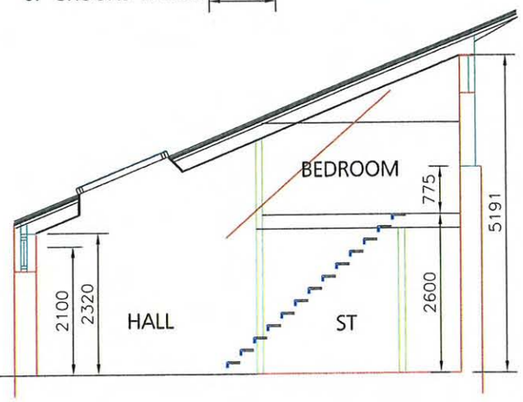

6P CROSS SECTION

Revision	Description	By	Date	Revision	Description	By	Date	Revision	Description	By	Date

Date Plotted:

Notes
DO NOT SCALE Use figured dimensions only. The contractor is requested to check all dimensions before the work is put in hand.

© All copyrights Austin-Smith:Lord LLP
This drawing must only be used for the purpose for which it is supplied and its contents must not be reproduced for any purpose without written permission.

Net areas indicated, or areas calculated from this drawing should be used for valuation purposes or as the basis for remuneration contracts.

Austin-Smith:Lord LLP is a limited liability partnership registered in England & Wales Number OC315282

Drawn	HRR
Date	20 04 08
Checked	GW
Date	20 04 08
Scale	1 TO 50 AT A1 1 TO 100 AT A3
Status	

Austin Smith:Lord LLP
Architects Designers Planners
Landscape Architects

202 Bath Street
Glasgow G2 4HW
t 0141 331 0401
f 0141 331 0501
e glasgow@austinsmithlord.com

Austin•Smith:Lord

Project	CULZEAN ROAD MAYBOLE
Description	6 PERSON HOUSE TYPE
Job No.	206489
Drawing No	(L) 56
Revision	

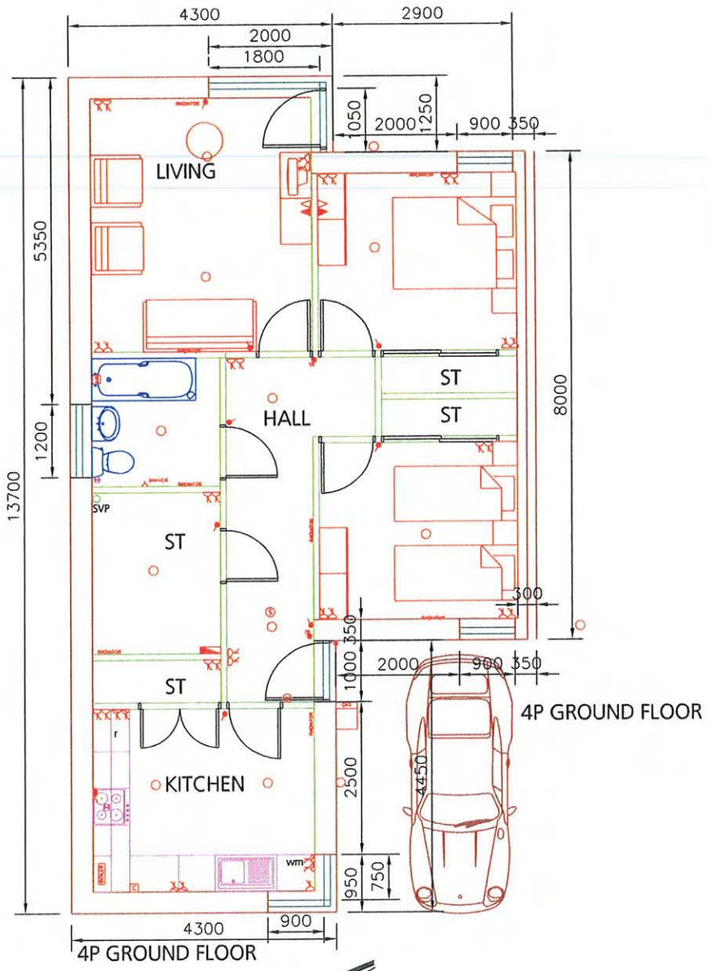

4P GROUND FLOOR

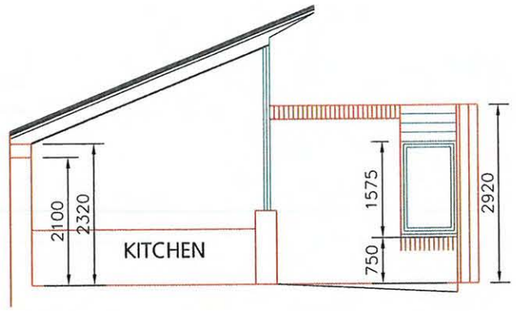

4P CROSS SECTION THROUGH KITCHEN

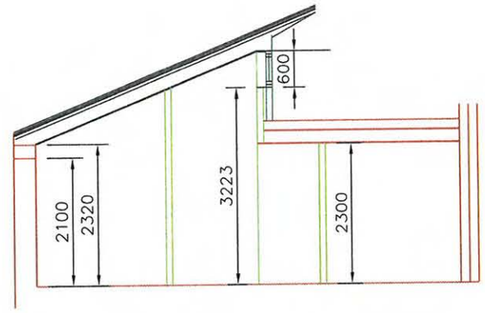

4P CROSS SECTION THROUGH HALL

R R REVERSIBLE
F F FIXED GLAZING
EE EE EMERGENCY ESCAPE 0.33M2 MIN + 450mm MIN
EA EA EMERGENCY ACCESS 0.33M2 MIN + 450mm MIN
PD PD PATIO DOOR
SB SB SAND BLASTED REVERSIBLE
SBP SBP SAND BSTED DOUBLE GLAZED FIXED PANEL

SYMBOL DESCRIPTION

- CONSUMER UNIT WITH ELCB + SP METER, CABLE HEAD ETC
- LIGHT SWITCH 1WAY DOOR HANDLE HEIGHT
- LIGHT SWITCH 2WAY DOOR HANDLE HEIGHT
- LIGHT SWITCH INTERMEDIATE DOOR HANDLE HEIGHT
- 1 GANG 13A SW. SOCKET (FLUSH)
- 2 GANG 13A SW. SOCKET (FLUSH)
- 2 GANG 13A SW. SOCKET (FLUSH) 150 ABOVE WORK TOP
- UNSWITCHED FUSED SPUR UNIT
- D.P. SWITCHED FUSED SPUR UNIT
- SMOKE DETECTOR
- PENDANT LIGHT FITTING BULB HOLDER AT 2.200 F.FFL
- WALL MOUNTED LIGHT FITTING AT 2.000 F.FFL
- 1.200 L SINGLE TUBE FLUORESCENT LIGHT
- BELL PUSH
- DOOR BELL
- TELEPHONE OUTLET
- TV + FM OUTLET
- SHAVER SOCKET + STRIP LIGHT
- COOKER EXTRACT 30L/SEC WITH ACESSIBLE ISOLATING SWITCH
- EXTRACT FAN 15L/SEC
- COOKER SPUR
- COOKER CONTROL
- INSTANTANEOUS ELECTRIC SHOWER
- BOILER + ELECT SUPPLY + CONTROLS
- RADIATOR TOP OF RAD 100mm MIN BELOW CILL BOARD
- SEMI SUBMERGED GAS METER BOX

ACESSIBLE ISOLATING SWITCH REQ FOR R'FRIDGE AND WM

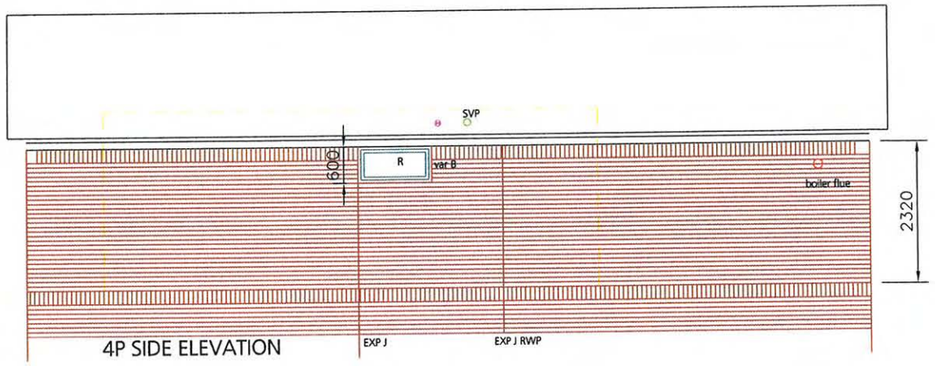

4P SIDE ELEVATION

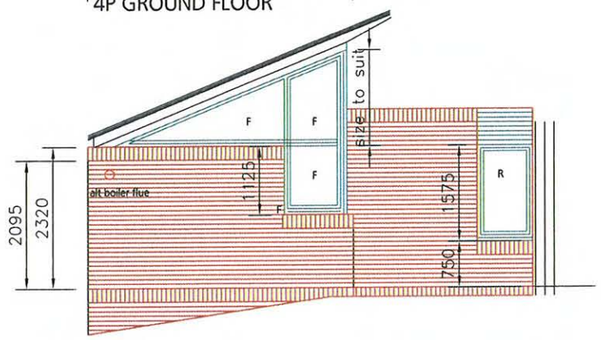

ROAD ELEVATION

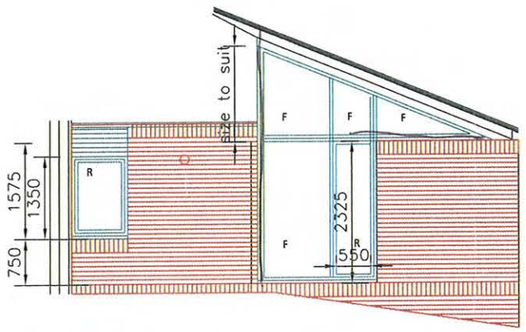

GARDEN ELEVATION

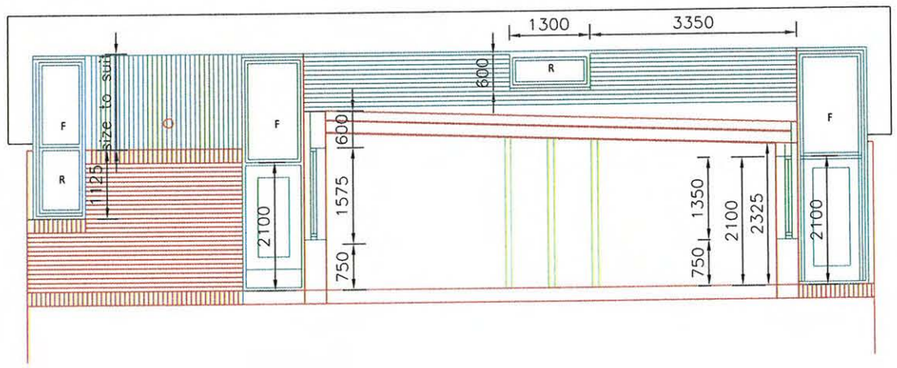

Revision	Description	By	Date	Revision	Description	By	Date	Revision	Description	By	Date

Date Plotted:

Notes
DO NOT SCALE. Use figured dimensions only. The contractor is requested to check all dimensions before the work is put in hand.

© All copyrights Austin-Smith:Lord LLP
The drawing must only be used for the purpose for which it is supplied and its contents must not be reproduced for any purpose without written permission.

No areas indicated, or areas calculated from the drawing should be used for valuation purposes or as the basis for development contracts.

Austin-Smith:Lord LLP is a limited liability partnership registered in England & Wales. Number OC315382

Drawn	HRR
Date	20 04 08
Checked	GW
Date	20 04 08
Scale	1 TO 50 AT A1 1 TO 100 AT A3
Status	

Austin-Smith:Lord LLP
Architects Designers Planners
Landscape Architects

202 Bath Street
Glasgow G2 4HW
t 0141 331 0401
f 0141 331 0501
e glasgow@austinsmithlord.com

Austin-Smith:Lord

Project CULZEAN ROAD
MAYBOLE
Description 4 PERSON HOUSE TYPE

Job No. 206489
Drawing No. (L) 54
Revision